Original Research

Collection as a Critical Step in the Sustainable Management of Food Waste from Housing Estates

Dana Adamcová¹, Martina Vršanská², Martina Urbanová¹, Markéta Škrabalová^{10*}

¹Department of Applied and Landscape Ecology, Faculty of AgriSciences, Mendel University in Brno, Zemědělská 1, 613 00 Brno, Czech Republic

²Department of Chemistry and Biochemistry, Mendel University in Brno, třída Generála Píky 1999/5, 613 00 Brno, Czech Republic

> Received: 11 November 2024 Accepted: 16 February 2025

Abstract

The study investigated the effect of different collection containers on parameters such as pH development, moisture, internal and external temperatures, gas emission (NH_3 , H_2S , and O_2), and food waste microbial analysis. It was also focused on the effects of additives such as tea tree oil, calcium carbonate, and citric acid. Research results showed that temperature and moisture content inside the tested containers corresponded to external temperatures and did not lead to fast degradation of the food waste. Lower temperatures in some containers were attributed to design features such as perforation of walls and poor lid tightness, which led to a higher presence of insects and larvae in the food waste. Most containers exhibited no significant emissions of NH_3 and H_2S ; an increased content of H_2S was recorded in one container only. pH values were within the optimal range for the growth of microorganisms and food bacteria, such as Pseudomonas and lactobacilli, were identified. The application of additives resulted in emission parameters acceptable for food waste stored in containers for 14 days. The type of collection container and application of additives can affect food waste conservation conditions, which supports sustainable food waste management.

Keywords: food waste, collection container, housing estates, emission characteristics, temperature

Introduction

The rapid population growth will impact various activities during which waste may develop in different variants and amounts [1]; this also applies to food waste. Efficient food waste management and conversion have become an ever more significant problem for countries worldwide. As countries worldwide waste huge amounts of food products, good strategies should be developed to transform the waste into useful resources. The annual amount of food waste is estimated to be 1.6 gigatons, representing 27% of 6 gigatons of global agricultural production for food and non-food use [2]. It is believed that nearly 1.3 billion tons of food are currently thrown out worldwide, and the number is expected to reach 2.2 billion tons by 2025 [3]. A recent FAO study states that 1.3 billion tons of food waste are created annually worldwide, corresponding to a third of all globally produced food [4]. Food waste can be defined as all food

^{*}e-mail: marketa.skrabalova@mendelu.cz

[°]ORCID iD: 0000-0003-2711-3489

products and their inedible parts discarded from the food chain in order to be used or eliminated (including composting, plowing in unharvested crops, anaerobic digestion, bioenergy production, co-generation, combustion, disposal in sewers, on landfills, or outcast into the sea) [5]. Food waste is recommended as a raw material for biogas generation as it can produce large amounts of CH_4 [6].

Food is wasted everywhere in the supply chain, from agricultural production to the final consumption in households. The share of EU households wasting food is 53% [7, 8]. On a global scale, there are more than 60%. Such an amount of food waste has significant environmental, social, and economic impacts [9], and it is expected to increase further in the next decade. The growing amount of food waste brings the capacity of recycling plants, landfills, incinerators, anaerobic digestion, and composting under huge pressure [10]. Food waste also burdens waste management systems, exacerbates food insecurity, and makes it one of the main contributors to environmental problems [11].

Taking into account the high content of organic substances and moisture, food waste can be easily contaminated, leading to emissions of bad odors during collection and transportation. These odorous gases primarily include NH_3 and H_2S [12]. Emissions of smelly gases are the main problem that food waste conversion technologies have to face and must be limited, namely in densely populated areas [4, 13].

Food waste amount, type, properties, and the type of collection container are important factors to consider when planning an efficient food waste management system in housing estates. Housing estates represent a significant urban, architectonic, and historical phenomenon. Many people prefer dwelling in panel houses because of their central position, good traffic service, and comfortable surrounding civic amenities [14]. Effective management of food waste and food waste processing has become an ever greater problem for countries worldwide [15]. Collection in residential developments is a decisive step in sustainable food waste management, which is sometimes underestimated as greater emphasis is put on methods of further conversion. Efficient collection can ensure high-quality inputs to increase food waste value. Manufacturers currently offer a number of containers for food waste collection, but a practical decision about suitable containers is sometimes rather difficult [16]. The collection, sorting, and reuse of food waste can not only mitigate the pressure on landfills but also open the way to creating valuable resources [17]. Introducing a suitable food waste collection system will allow the food waste to pass special treatments such as composting and biogas fermentation, thus providing organic fertilizers and renewable energy sources for agriculture and the power engineering industry [18]. Reducing food waste is a key part of UN objectives for sustainable development, where Goal 12.3 stipulates reducing food waste by half and overall food losses by 2030. Although the reduction of edible food waste would be a key strategy for the global reduction of food waste, there are still unavoidable and inedible food wastes that will require sustainable and circular system solutions [19].

This research is particularly topical because awareness about the principles of a circular economy has been globally increasing thanks to policymakers' activities. Such an economy represents a sustainable alternative to the contemporary linear system, namely by recirculating material resources and, hence, also food waste [20].

Therefore, the main objectives of this study include testing containers for food waste collection in housing estates on the development of temperature, moisture content, pH, and gaseous parameters (characteristics of emissions) inside the containers and microbial analysis of some pathogenic bacteria using their growth on selective soils (1) and testing the effect of the additive on the evolution of gaseous parameters (characteristics of emissions), pH, and microbial analysis on selected containers (2). Results can provide valuable information for reducing emissions created during food waste collection in housing estates and possibly also for choosing the proper containers for food waste collection.

Materials and Methods

The research was conducted in real conditions for two consecutive periods in 2023. The first part focused on testing collection containers for food waste used in a housing estate (14 days). Parameters monitored were: the development of food waste pH and moisture content, temperature inside the containers, external temperature and humidity, gases (NH₃, H₂S, and O₂) released from food waste during the experiment, and microbial analysis. The second part of the research (14 days) was focused on the testing of a possible influence of applied additives on food waste in the selected type of collection container with the identical amount and composition of food waste on the development of gaseous parameters (NH₃, H₂S, and O₂), pH, and cultivation of bacteria on selective soils.

Description of Tested Collection Containers

There were 3 types of bulk collection containers (Fig. 1a)). The containers were selected based on the authors' experience and after consulting an expert with experience in waste management. The experiment always had two repetitions (A1, A2; B1, B2; and C1, C2). The containers were placed outdoors on the university's campus (Fig. 1b)) to simulate the actual conditions of food waste collection.

Food Waste

For both parts of the experiment, each test collection container was filled with an identical amount of food




Fig. 1. Characteristics of collection containers and experiment with food waste (Part 1 of the experiment): a) food waste (input raw materials), b) tested collection containers, c) food waste in collection bins.

waste (21.25 kg) of identical composition. Composition of food waste in each collection container: white yogurt (2500 g), potatoes (cut to quarters) (6250 g), apples (cut to quarters) (5000 g), pork meat (cut to quarters) (2000 g), Edam cheese (slices) (500g), and bread (slices) (5000g). The food waste composition was chosen based on the authors' experience and information published in the literature [21-23].

Measurement of Food Waste Internal/External Temperatures, Moisture Content, and pH

Temperature (both internal and external, in °C) was measured hourly by a digital thermometer (Datalogger, CR) for two weeks. Termioplus, CR measured moisture content in % for an equal amount of time. The pH value was monitored using (10 ± 0.001) g of the mixed sample with 50 mL of distilled water (DW). The sample was shaken for 10 min, and then the pH was measured in triplicate using a pH electrode (inoLab pH 720, WTW, CR).

Measurement of Gaseous Parameters

On the 1st and last days of both experiments, gases $(NH_3 \text{ (ppm)}, H_2S \text{ (ppm)}, \text{ and } O_2 \text{ (\%)})$ were monitored using a GasAlertMicro 5 instrument (BW Technologies, CR). The experimental period was 14 days.

Microbial Analysis

Cultivation of Cultures

First, 10 g of food waste was taken from each tested container in the first experiment, 10 g of food waste was treated with different additives, and 50 mL of DW was added to the waste. After 10 min of shaking at room temperature, 5 mL were taken and added into Trypton soya broth for the bacteria to multiply. The prepared suspension was left on the tempered shaker for 24 h at 37°C. After the time had passed, the suspension (100 μ L) was spread onto selective agars in the center of the Petri dish and rubbed into the soil using a so-called L-shaped loop using circular movements.

Tested Selective Soils

Pseudomonad agar C-N is a highly selective medium for Pseudomonads. Its selectivity is given by the concentration of cetrimide, which is lower than in cetrimide agar. This is exactly why Pseudomonas aeruginosa is being captured with improved efficiency. Agar was left with the suspension of cultures for 40-48 h at a temperature of $36\pm2^{\circ}$ C. One of the first steps in identification is the growth of cultivation media, both basic and selective and selectively diagnostic. *Pseudomonas* bacteria are, however, seldom distinguishable from other Gram-negative nonfermenting sticks. This is why cultivation is not enough to identify them; other identification procedures must also be used.

Salmonella-Shigella agar (SS agar) is a selective medium for isolating pathogenic Enterococcus species, namely Salmonella and Shigella, from clinical material and food products. The selectivity of the media is based on the presence of sodium citrate and bile salts, which completely inhibit the growth of gram-positive bacteria. In addition, the medium contains lactose, which distinguishes the microorganisms. Lactose-fermenting organisms produce acid, which supports the development of red colonies in the presence of a neutral red indicator. Lactose non-fermenting microorganisms form colorless colonies. The other identification is possible based on H₂S production, which is possible thanks to the presence of Na₂S₂O₃ and ferric citrate. Microorganisms producing H₂S can be distinguished as black colonies or colonies with a black center. Thus, Salmonella grows on this agar as a black color and Shigella as a colorless or sometimes brownish colony [24]. Food waste health safety was tested according to EU Regulation No. 142/2011. Limits for output from the waste processing plant are findings below 50 colonies of E. coli and Enterococcus species and a negative finding for Salmonella spp.

Inoculated plates of MRS agar (Lactobacillus) Man, Rogosa, and Sharpe agar (MRS agar) of pH 5.7 were incubated aerobically for 72 h at 30°C. After 3 days of cultivating MRS agar, the colonies of lactobacilli should be regular, round, smooth, rather colorless, and 0.5-2 mm in diameter, with their characteristic trait being an acidulated odor. Selective blood agar is used to determine the bacteria Helicobacter pylori, which is a potential carcinogen [25] and exhibits the growth of a small white color that should resemble water drops [26]. Enterococcus species were determined using Bile Esculin Azide Agar, onto which a suspension was pipetted to 100 µL. Incubation of samples took place with bottom-up for 24 h at 37°C. The colonies were counted using a magnifying glass and marker (dotting method). Enterococcus species can be determined using Bile Esculin Azide Agar, on which they grow as small light colonies with a brown up to black fringe. This is why the technique of spreading with an L-shaped loop is used to assess the growth all over the dish. Enterococcus species can hydrolyze esculin into esculetin and dextrose, which reacts with ferric citrate while forming brownish-black precipitates around the colonies. Chromogenic E. coli X-gluc agar is used to selectively detect E. coli bacteria in water and food. The grown-up colonies are blue-green. An X-glucuronide (5-bromine-4-chlorine-3-indoxylβ-D-glucuronide) indicator allows its identification by changing the color to blue. The β -D-glucuronidase enzyme characteristic of E. coli splits this chromogenic substrate.

Food Waste Testing in a Selected Collection Container with Additives

Part 1 of the research (testing different collection containers and measuring key parameters) was followed by Part 2 (selecting collection containers with food waste and additives, considering measured parameters, handling containers, and maintaining them). Tea tree oil (TTO) was chosen as an additive. It is a vegetable essential oil obtained by the steam distillation of branches and leaves on Melaleuca alternifolia [27]. Active ingredients of TTO are terpinol-4, alphaterpineol, and alpha-pinene, which positively enhance the antioxidant capacity [28]. It looks like a pale golden oil with a fresh camphoraceous smell [29]. TTO has a broad spectrum of antimicrobial activity, and nonspecific cell membrane damage is a major mechanism of antibacterial action [30]. The second additive was calcium carbonate (CaCO₃). CaCO₃, a derivative composed of calcium, carbon, and oxygen, was available in three crystalline polymorphs: aragonite, vaterite, and calcite. Among the polymorphs, calcite is the pure and stable form of CaCO₃ widely used in various industrial, biological, and pharmaceutical applications [31]. Low cost, biodegradability, and outstanding potential as antimicrobial agents [32] have prompted us to select CaCO₃ as an additive. The last additive was citric acid (CA). Compared to inorganic acids, CA has biodegradable properties and less environmental impact [33, 34]. CA is not only cost-effective but also a naturally occurring component in various fruits and vegetables [35]. It is a non-toxic and environmentally friendly agent [36]. At the beginning of the experiment, the following additives were applied to each container with an identical amount and composition of food waste: A) 500 mL TTO + 1500 mL of DW (A); B) 125 g CA + 2000 mL of DW (B); C) 125 g CaCO₃ + 2000 mL of DW (C); and E) = control without additives (E). Additives were used to monitor their possible influence on the parameters of gases (NH₂, H₂S, and O₂) and pH.

Results and Discussion

Temperature, Moisture, Gases, and pH of Food Waste

Temperature and moisture content are important parameters when handling food waste. These parameters were, therefore, monitored throughout the experiment. Temperature and moisture are conservation conditions affecting food waste devaluation [37]. The course of temperatures and moisture in the tested collection containers (A, B, C, outdoor parameter) is shown in Fig. 1. Temperature is an important factor affecting microbial activity and rates of feedstock conversion [21]. Many food items are highly perishable and need temperature control to remain fresh and avoid spoilage, as high temperatures accelerate the growth of bacteria

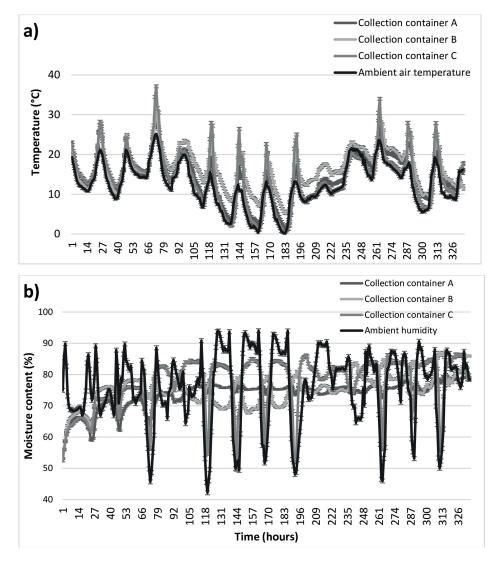


Fig. 2. a) Temperature profile (°C), b) moisture content profile (%) of food waste in collection containers (the experiment was performed in duplicate).

and microorganisms [38]. The course of temperatures (°C) (Fig. 2a)) inside the tested containers corresponds to the course of outdoor temperatures. The average outdoor temperature for the entire monitored period was 16.20°C. Average temperatures inside Containers A, B, and C were 14.11°C, 16.49°C, and 14.26°C, respectively. Lower average temperatures in Container A and Container C were likely due to perforation of Container A (Fig. 1) and to difficult closing and cap looseness in Container C, which led to a higher occurrence of insects and larvae inside the containers. Waste often becomes a breeding ground for mosquitoes and fruit flies, causing environmental problems. Hence, recycling such waste is crucial for solving these environmental problems [38]. Temperatures inside the tested containers did not increase excessively during the experiment, which would have resulted in more rapidly deteriorating food waste. Reduced temperatures can contribute to extending food waste durability (e.g., fruits and vegetables). This is because lower air temperatures reduce the rate of chemical reactions, thus delaying the possible growth of microbes and extending storage time [39].

Food waste is characterized by its high moisture and organic content (carbohydrates, proteins, lipids, and lignocellulosic compounds), among other distinguishing attributes. Food waste is a common organic solid waste generated worldwide in significant quantities, and its proper treatment and management practices are hindered by high moisture content [40]. The moisture content of food waste ranges from 74-90%, depending on the food waste composition [41] and the course of moisture (%) (Fig. 2b)). The average outdoor humidity for the entire experimental period was 76.07%. Average moisture content in Containers A, B, and C was 73.67%, 75.28%, and 77.44%, respectively. The diagram in Fig. 2b) shows that outdoor humidity and moisture content in Container C fluctuated the most. Moisture (%) in Containers A and B exhibited the lowest fluctuation values. The highest moisture content at the end of the experiment was recorded in Container C (86.27%). Moisture content is an important factor in the growth of

	O ₂ (%)			NH ₃ (ppm)			H ₂ S (ppm)		
Day	Collection containers			Collection containers			Collection containers		
	А	В	С	А	В	С	А	В	С
0	20.9	20.9	20.9	0	0	0	0	0	0
2	20.9	20.9	20.9	0	0	0	0	0	0
4	20.9	20.3	17.3	0	0	0	0	0	0
6	20.9	18.4	8	0	0	0	0	0	3.5
8	20.9	19.4	6	0	0	0	0	0	3
10	20.9	18.5	8.3	0	0	0	0	0	4
12	20.9	18.1	6.3	0	0	0	0	0	19
14	20.9	18	6.2	0	0	0	0	0	20

Table 1. Average values of measured gases in each collection container * values are presented in measured units, reference values for NH_i: 0-100 ppm, H_iS: 0-500 ppm, and O_i (%) ppm.

insect larvae. Reduced moisture content of food waste was found to slow down larval insect growth [42]. One of the options for recycling food waste is composting, so the initial moisture content is critical for optimizing the composting process [43]. High moisture content is also a problem in yet another alternative to food waste processing, and major thermochemical methods of food waste conversion, i.e., incineration and pyrolysis, face the major problem of high moisture content of food waste, which requires pre-drying to become energy and cost-efficient [44].

There is a wide range of food waste types that contain approximately 30-60% starch, 5-10% protein, 10-40% fat, and trace elements, and demonstrate a promising potential as nutrient sources for the growth of bacteria [21], which may lead to the creation of bad odors (undesirable gaseous parameters). Besides the huge financial cost, food waste also causes numerous environmental problems, such as depletion of limited landfill space and odor creation [42]. Bad odors are considered the main burdensome factor when collecting and handling food waste. The global food system is responsible for a significant percentage of global greenhouse gas emissions (19-33%), as CO₂, CH₄, and N₂O are produced and emitted throughout the food cycle, from production through decomposition [45]. Food waste emits harmful gases, such as CO₂, H₂S, CH_4 , and N_2O_5 , that are detrimental to human health [46]. Emission characteristics (NH₂, H₂S, and O₂) measured in the individual tested containers were evaluated after the end of the experiment (Table 1).

The measurements revealed no NH₃ (ppm) in any collection container. No H₂S (ppm) was recorded in Container A and Container B, while Container C showed increasing H₂S values from Day 6 of the experiment (3.5 ppm) to Day 14 at the end of the experiment (20 ppm). The average value of H₂S in Container C was 6.19 ppm. In this container, the values of H₂S increased with time, and at the same time, the values of O₂ (%) decreased

from Day 4 to the end of the experiment, when the final O_2 value was 6.2% compared with the initial value of 20.9%. Container A did not show any change in O_2 (%) throughout the experiment. O_2 (%) in Container B began to drop from Day 4 (20.3%), and this decrease continued until the end of the experiment when the O_2 value was 18%. Other parameters in Container B did not exhibit any changes. H_2S is a very toxic, flammable, and corrosive gas. Exposure to an H_2S concentration above 250 ppm can be fatal [47]. Accordingly, the presence of H_2S brings significant health and safety risks [48, 49].

The pH value expresses the concentration of hydrogen ions in the environment, i.e., the degree of acidity or alkalinity of some substance. The cause of food waste spoilage may be due to the oxidation of lipids and proteins, microbial activity, degradation of enzymes, or pH changes [50]. The concentration of hydrogen ions in the environment strongly affects the growth of microorganisms, their biochemical activity, and also their resistance to the impact of other factors. As a rule, microorganisms can multiply only at pH ranging from 4.5-8.0. Bacteria do best in an environment with an optimal pH value of 5.0-7.0, a range corresponding to the pH values recorded in the tested containers, with the highest pH value recorded in Container B (4.86). Range average values of pH in each collection container (A, B, and C) were A (4.64-4.91, average pH 4.76), B (4.64-5.03, average pH 4.86), and C (4.42-4.81, average pH 4.71).

Microbial Analysis

Pandey et al. [51] inform that the 5 pathogens most frequently occurring in food and food waste are Salmonella enterica, Campylobacter spp., Listeria monocytogenes, Toxoplasma gondii, and norovirus. Bacteria of Streptococcus, Enterobacter, Citrobacter, Klebsiella, Proteus, Serratia, and Pseudomonas are often present in samples of household waste [52]. Wu




Fig. 3. Microbial analysis of food waste from tested containers A_1 , A_2 , B_1 , B_2 , C_1 and C_2 . Selected agars were used for bacteria *Pseudomonas* a), Lactobacilli b), *Salmonella* c), *Helicobacter pylori* d), *E. coli* e), and *Enterococcus* species f).

et al. [53] claim that most bacterial strains detected in food waste originate from the food products the waste came from; in other words, most microorganisms were already in the initial product. It is useful to monitor the presence of pathogens in food waste by determining the occurrence of coliform bacteria, streptococci, *E. coli*, or salmonella [54].

During the spoilage of food, lactic acid bacteria, including Pseudomonas (Fig. 3a)) and lactobacilli (Fig. 3b)), were the dominant species observed in this study. Similar results were observed in the study of Xu et al. [55]. The multiplication of bacteria was affected by the type of collection container because the smallest growth of Pseudomonas was observed in Container A, which was the only one perforated. Food cultures are known to grow best with aeration, regardless of media; however, Pseudomonas is capable of growing anaerobically on some carbon sources [56]. Lactobacilli were observed in all Petri dishes of the tested collection containers. Presumably, they belonged to the strains of Lactobacillus acidophilus and Lactobacillus casei, which could not be determined clearly from the selective media. Lactobacilli plays an important role in food preservation and fermentation processes by lowering pH and producing bacteriocins, which prevent the growth of pathogenic and spoilage microorganisms [57, 58]. As black colonies were not recorded on SS agar in any case, the presence of Salmonella/Shigella was not demonstrated (Fig. 3c)). Selective blood agar for Helicobacter pylori typically shows the growth of small white colonies. These were not recorded in the tested samples (Fig. 3d)). Chromogenic E. coli X-gluc agar

is used to observe E. coli bacteria in food. The bluishgreen colonies were not observed in any of the tested containers (Fig. 3e)). The growth of Enterococcus species during spoilage is highly disquieting because of their harmful effects on humans and subsequent economic losses; nevertheless, only a few studies were focused on the issue [53]. Enterococcus sp. were cultivated on Bile Esculin Azide Agar, on which they grow as small light colonies with a black fringe, which were not observed on the tested samples (Fig. 3f)). In this research study, pathogenic bacteria on Petri dishes were not observed in any of the collection containers (Figs. 3 (c-f)), which could have been due to low pH as well as the occurrence of lactobacilli. Moreover, harnessing the benefits of acidic conditions, exploitation of lactobacilli in waste management, and revalorizing agricultural/food waste offer an innovative approach with great potential for effective waste treatment and resource recovery. Acidic pH environments provide unique opportunities for various waste management applications, including organic matter degradation, removal of contaminants, and transformation of waste materials into valuable products [59, 60].

Gases, pH, and microbial analysis of food waste with applied additives

Sustainable food waste management is a momentous research area that has rapidly grown over recent years [61]. Food waste has become a critical issue of sustainable development. Many countries around the world encourage food waste recycling rather than

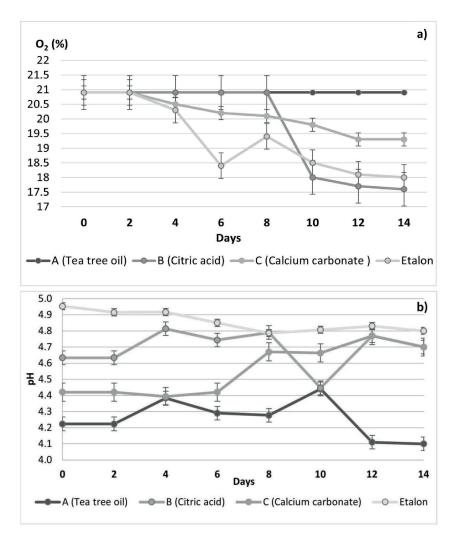


Fig. 4. a) Development of O_2 (%) in the experiment, b) Development of pH value after the application of different additives in the experiment.

landfills or direct incineration [62]. The valorization of food waste is needed for sustainable waste management in urban areas [63]. Food waste sorting and collection into suitable containers are the basic prerequisites to make recycling beneficial. Container B was chosen for the following part of the experiment based on the evaluation of monitored parameters and operational experience gained during the research. Due to its wet nature, high content of organic substances, and a mixture of chemicals, communal food waste quickly produces odors as it begins to putrefy. Volatile fatty acids and ammonia can be expected to result from the decomposition of organic matter containing carbohydrates and proteins [64]. Odors pose a risk to human health. [65]. As mentioned above, bad odors are the main burden of collecting food waste.

The measured values of NH₃ (ppm) and H₂S (ppm) were zero in all tested additives (A, B, C) as well as in the control (E) from Day 0 to Day 14. The development of O_2 (%) in the tested additives is shown in the diagram (Fig. 4a)). The amount of O_2 in the reference sample (E) ranged around 20.9-18%; a drop in O_2 occurred from Day 2 to the end of the experiment

(18%). No change in the development of O_2 content was recorded in sample A (TTO), in which the O_2 values were 20.9% throughout the experiment. This additive resulted neither in the decrease of O_2 nor in the development of NH₃ and H₂S. This oil is quite common in the cosmetic, pharmaceutical, agro-food, and nonfood industries. Essential oils have increased due to the increased demand for natural alternatives to chemically synthesized pharmaceutical and cosmetic products. Aromatic tea tree oil contains more than 100 different phytochemicals, mainly monoterpenes, sesquiterpenes, and their related alcohols. Terpinen-4-ol has been recognized as a major compound responsible for broad antimicrobial and anti-inflammatory activities [66].

Compared to samples E, B, and C, where the greatest O_2 decrease was recorded in sample B (CA), the amount of O_2 ranged around 20.9-17.6%; a drop in O_2 occurred from Day 8 to the end of the experiment (Day 14) when the O_2 content was 17.6%. In sample C (CaCO₃), the amount of O_2 ranged around 20.9-19.3%; a drop in O_2 occurred from Day 2 of the experiment, but this decline was not pronounced, rather of gradual character,




Fig. 5. Microbial analysis of food waste from tested additives A (TTO), B (CA), and C (CaCO₃). Selected agars were used for bacteria *Pseudomonas* a), Lactobacilli b), *Salmonella* c), *Helicobacter pylori* d), *E. coli* e), and *Enterococcus* species f).

with the lowest value being recorded on Day 14 of the experiment (19.3%).

Qamaruz-Zaman and Milke [23] reported that the odor became more intense with the prolonged storage of food waste in containers. When food waste was placed in the collection container for 14 days, and Additive A was used, acceptable emission parameters were recorded. If the food waste is placed in the collection container for 1 week and then brought for subsequent conversion, which happens with some waste collection companies, Additive B (CA) is satisfactory, too, as the changes of emission parameter O_2 occurred from Day 8 of placement in the collection container. CA, a natural organic acid of biological origin, has excellent antibacterial properties and is widely used in the food industry as a safe additive [67].

The additives reduced the pH value in all cases compared with the control (Fig. 4b)), but all values, including the control, ranged from 4.0-5.0 (acidic zone). The lowest pH value (around 4.3) was detected with the use of Additive A (TTO), although it could have been assumed that CA (Additive B) would be most effective in decreasing the pH value. CaCO₃ (Additive C) is a mineral additive with a high content of nutrients and the potential to resolve the problem of low pH in food waste, which was not confirmed in this study. The application of CaCO₂ did not increase the pH value compared to the control. Goodrich et al. [68] claim that the pH value of the originally alkaline food waste increased thanks to the application of CaCO₃. However, an increase in pH may cause a decrease in activities and the content of nutrients therein [69]. Haouas et al. [70] were applying phosphates and carbonates as additives. Applying these substances alone or mixed with other additives positively affects the food waste composting.

For the possible elimination of pathogens *Pseudomonas, Salmonella, Helicobacter pylori, E. coli, Enterococcus* species, and acidophilic bacteria of lactobacilli, three additives, such as TTO (A), CA (B), and $CaCO_3$ (C) (Figs. 5 (a-f)), were compared with the reference sample, which was mixed with food waste and left in the collection containers for 14

days. This study did not observe differences among the individual additives (Figs. 5(a-f)). In the Petri dishes, a growth of Pseudomonas (Fig. 5a)), lactobacilli (Fig. 5b)), and *Enterococcus* species (Fig. 5f)) was detected. *Enterococcus* species were recorded only in the case of Additive A and Additive B. The results suggest that the growth of these pathogens was suppressed by Additive C (Fig. 5f)).

CaCO₃ is a common mineral additive to increase the pH value of the resulting food waste [71]. Its pathogensuppressing effects have not been investigated so far. This is why it was tested in this study, which indicates that it is actually an additive unsuitable for food waste, as food waste, with the application of CaCO₃ as an additive, did not exhibit a decreased amount of pathogens. Another additive was CA, which is often applied to waste as it improves the properties of the resulting food waste [72]. Eliuz [73] studied the potential antimicrobial effect of CA on *E. coli, Staphylococcus aureus,* and *Candida albicans.* Lakatos et al. [74] tested the antibacterial effects of TTO on *Salmonellu enteritidis* and *E. coli.*

Conclusions

A suitable and efficient method of collecting food waste using collection containers in housing estates leads to acquiring high-quality inputs for the further improvement of food waste, for example, by composting or anaerobic digestion. The main negative factor of collecting food waste is usually the bad odor. Parameters considered in testing the three types of collection containers included the development of food waste pH value and moisture content, temperature inside the containers, outdoor temperature and humidity, the development of gases (NH₃, H₂S, and O₂), and microbial analysis. A container type was chosen for testing containers, in which a possible influence of selected additives was tested on set-up parameters (emission characteristics, pH, microorganisms, and pathogens). The course of temperatures (°C) inside the tested containers matched the course of outdoor

temperatures. Temperatures inside the tested containers showed no extreme increase that would result in a more rapid food waste depreciation. Lower temperatures in Container A and Container C were probably caused by perforation (Container A), difficulty closing the cap, and poor tightness (Container C), which also led to a greater occurrence of insects and larvae inside the containers. The greatest fluctuation of outdoor humidity and moisture content was recorded in Container C. Research studies indicate that reduced food waste moisture slows down the growth of insect larvae. Emission characteristics of NH₂ (ppm) and H₂S (ppm) were not established in Containers A and B. In Container C, the values of H₂S were increasing with time, and O_{2} (%) values were decreasing simultaneously. The type of container did not influence the pH value. As expected, the food waste in the tested containers exhibited different bacteria, as it has a very variable microbial composition. Pseudomonas microorganisms, which are commonly present in food products and cause rapid spoilage, were identified most frequently in samples from the tested containers. Lactobacilli ensured proper fermentation processes and prevented the growth of pathogenic strains in all food waste samples from the tested containers. Container B was chosen for the following part of the experiment. All tested additives (tea tree oil (A), citric acid (B), calcium carbonate (C), and control without additive (E)) exhibited zero values for NH₂ (ppm) and H₂S (ppm) throughout the experiment. The application of Additive A resulted in acceptable emission parameters measured after 14 days of food waste in the collection container. If the food waste had been placed in the collection container for 1 week and then taken for subsequent conversion, which is a practice of some waste collecting companies, Additive B (citric acid) would be satisfactory, too, as changes in the emission parameter O₂ occurred from Day 8. After applying additives, Pseudomonas microorganisms were identified, but no important pathogens, which is a good prerequisite for the correct process of food waste management. Nevertheless, applying additives reduced the pH value in all food waste samples compared to the control.

Acknowledgments

This research study was supported by the Grant Agency of Gregor Johann Mendel from Mendel University in Brno for the project titled "Food Waste Collection System in Urban Housing Estates" (A-MIVP-2021-011). The authors would like to thank Mr. Ondřej Černý from Energy Financial Group a.s. for providing food waste collection containers. The authors would also like to thank Ing. Lucie Veselá, Ph.D., and Tesco Stores Czech Republic, a.s., for providing food waste.

Conflict of Interest

The authors declare no conflict of interest.

References

- DEWILDA Y., FAUZI M., AZIZ R., UTAMI F.D. Analysis of Food Industry Waste Management Based-On the Food Recovery Hierarchy and 3R Concept – A Case Study in Padang City, West Sumatra, Indonesia. Journal Ecological Engineering. 24 (7), 198, 2023.
- Food Wastage Footprint. Impacts on natural resources. Available online: https://www.fao.org/4/i3347e/i3347e.pdf (accessed on 1 November 2024). 2024.
- 3. LIPINSKI B. Why does animal-based food loss and waste matter? Animal Frontiers. **10** (4), 48, **2020**.
- ZOU S.P., LIU R.S., LUO Y., BO CH.T., TANG S.Q., XUE Y.P., ZHENG Y.G. Effects of fungal agents and biochar on odor emissions and microbial community dynamics during in-situ treatment of food waste. Bioresource Technology. 380, 129095, 2023.
- 5. DE HOOGE I.E., VAN DULM E., VAN TRIJP H.C.M. Cosmetic specifications in the food waste issue: Supply chain considerations and practices concerning suboptimal food products. Journal of Cleaner Production. **183**, 698, **2018**.
- SHITOPHYTA L.M., PADYA S.A., ZUFAR A.F., RAHMAWATI N. The impact of alkali pretreatment and organic solvent pretreatment on biogas production from anaerobic digestion of food waste. Journal Ecological Engineering. 23 (12), 179, 2022.
- 7. Food waste: the problem in the EU in numbers [infographic]. Available online: https://www.europarl. europa.eu/topics/en/article/20170505STO73528/food-waste-the-problem-in-the-eu-in-numbers-infographic (accessed on 4 November 2024). **2024**.
- WANG L., CHEN C., YANG Y., LIU Y., CHENG F., XU Z. Microbial Communities in Food Waste in Terms of Methanogenic and Residue Gob Remediation Potentials. Polish Journal of Environmental Studies. 33 (5), 5893, 2024.
- 9. YUSOFF N.I.B.M., GODSELL J., WOOLLEY E. Towards zero waste: A comprehensive framework for categorizing household food waste. Sustainable Production and Consumption. **48**, 1, **2024**.
- AL-OBADI M., AYAD H., POKHAREL S., AYARI M.A. Perspectives on food waste management: Prevention and social innovations. Sustainable Production and Consumption. 31, 190, 2022.
- KUSUMAWARDANI D., HIDAYATI N.A., MARTINA A., AGUSTI K.S., RAHMAWATI Y., AMALIA Y.Y., RAMDANIYAH N.F. Household Food Waste in Indonesia: Macro Analysis. Polish Journal of Environmental Studies. 32 (6), 5651, 2023.
- GONZÁLEZ D., GABRIEL D., SÁNCHEZ A. Odors Emitted from Biological Waste and Wastewater Treatment Plants: A Mini-Review. Atmosphere. 13 (5), 798, 2022.
- MAO I.F., TSAI C.J., SHEN S.H., LIN T.F., CHEN W.K., CHEN M.L. Critical components of odors in evaluating the performance of food waste composting plants. Science of The Total Environment. 370 (2-3), 323, 2006.
- 14. VANKOVA L., KOCOURKOVA G., KREJZA Z., POSPICHALOVA B. Economic Profitability of the

Revitalization of Prefabricated Housing Estates in the Czech Republic. Procedia Computer Science. **219**, 1617, **2023**.

- DE CLERCQ D., WEN Z., GOTTFRIED O., SCHMIDT F., FEI F. A review of global strategies promoting the conversion of food waste to bioenergy via anaerobic digestion. Renewable and Sustainable Energy Reviews. 79, 204, 2017.
- BAHRAMIAN M., HYNDS P.D., PRIYADARSHINI A. Dynamic life cycle assessment of commercial and household food waste: A critical global review of emerging techniques. Science of The Total Environment. 921, 170853, 2024.
- USMANI Z., SHARMA M., AWASTHI A.K., SHARMA G.D., CYSNEIROS D., NAYAK S.C., THAKUR V.K., NAIDU R., PANDEY A., GUPTA V.K. Minimizing hazardous impact of food waste in a circular economy – Advances in resource recovery through green strategies. Journal of Hazardous Materials. 416, 126154, 2021.
- ZHOU Y., ENGLER N., NELLES M. Symbiotic relationship between hydrothermal carbonization technology and anaerobic digestion for food waste in China. Bioresource Technology. 260, 404, 2018.
- 19. Food waste index report 2021. Available online: https://www.unep.org/resources/ report/unep-food-waste-index-report-2021 (accessed on 28 October 2024). 2021.
- SINGH J., ORDOÑEZ I. Resource recovery from postconsumer waste: important lessons for the upcoming circular economy. Journal of Cleaner Production. 134, 342, 2016.
- CAO Q., ZHANG W., YIN F., LIAN T., WANG S., ZHOU T., WEI X., ZHANG F., CAO T., DONG H. Lactic acid production with two types of feedstocks from food waste: Effect of inoculum, temperature, microoxygen, and initial pH. Waste Management. 185, 25, 2024.
- 22. JIANG S., CHEN H., VITTUARI M., WU J., WANG Y. Mapping quantity, composition, and embedded environmental impacts of post-consumer waste in the food service industry in China. Waste Management. 187, 167, 2024.
- QAMARUZ-ZAMAN N., MILKE M.W. VFA and ammonia from residential food waste as indicators of odor potential. Waste Management. 32 (12), 2426, 2012.
- 24. WANGER A., CHAVEZ V., HUANG R.S.P., WAHED A., ACTOR J.K., DASGUPTA A. Media for the Clinical Microbiology Laboratory. In Microbiology and Molecular Diagnosis in Pathology, 1st ed.; WANGER A., CHAVEZ V., HUANG R.S.P, WAHED A., ACTOR J.K., DASGUPTA A., Elsevier: Netherlands, Amsterdam, Chapter 4, pp. 51, 2017.
- 25. ALEXANDER S.M., RETNAKUMAR R.J., CHOUHAN D., DEVI T.N.B, DHARMASEELAN S., DEVADAS K., THAPA N., TAMANG J.P., LAMTHA S.C., CHATTOPADHYAY S. Helicobacter pylori in Human Stomach: The Inconsistencies in Clinical Outcomes and the Probable Causes. Frontiers in Microbiology. 12, 713955, 2021.
- DEY T.K., KARMAKAR B.C., SARKAR A., PAUL S., MUKHOPADHYAY A.K. A Mouse Model of Helicobacter pylori Infection. Methods in Molecular Biology. 2283, 131, 2021.
- LIU M., GAO Q., SUN C., LIU B., LIU X., ZHOU Q., ZHENG X., XU P., LIU B. Effects of dietary tea tree oil on the growth, physiological and non-specific immunity

response in the giant freshwater prawn (Macrobrachium rosenbergii) under high ammonia stress. Fish & Shellfish Immunology. **120**, 458, **2022**.

- 28. AN P., YANG X., YU J., QI J., REN X., KONG Q. α-terpineol and terpene-4-ol, the critical components of tea tree oil, exert antifungal activities in vitro and in vivo against Aspergillus niger in grapes by inducing morphous damage and metabolic changes of fungus. Food Control. 98, 42, 2019.
- DRAELOS Z.D. The Art and Science of New Advances in Cosmeceuticals. Clinics in Plastic Surgery. 38 (3), 397, 2011.
- HAMMER K.A. Treatment of acne with tea tree oil (melaleuca) products: A review of efficacy, tolerability and potential modes of action. International Journal of Antimicrobial Agents. 45 (2), 106, 2015.
- DIZAJ S.M., BARZEGAR-JALALI M., HOSSEIN ZARRINTAN M., ADIBKIA K., LOTFIPOUR F. Calcium carbonate nanoparticles; potential in bone and tooth disorders. Pharmaceutical Sciences. 20 (4), 175, 2015.
- NALLASAMY P., SHAFREEN RAJAMOHAMED B., JEYARAMAN J., KATHIRVEL B., NATARAJAN S. Regenerative marine waste towards CaCO₃ nanoformulation for Alzheimer's therapy. Environmental Research. 225, 115631, 2023.
- 33. KANG D., YOO Y., PARK J. Stabilization of heavy metals in municipal solid waste incineration fly ash via CO₂ uptake procedure by using various weak acids. Journal of Industrial and Engineering Chemistry. 94, 472, 2021.
- 34. FANG J., XU L., XUE K., TIAN J., WANG Z., SHU K., WANG D., LIU CH., LI Y., GUO W., LIU M. Insight into the dispersion mechanism of Cl efficient removal from blast furnace dust by citric acid. Separation and Purification Technology. 354, 128717, 2025.
- LEE H.G., LEE S.Y., YOO S. Innovative food-upcycling solutions: Comparative analysis of edible films from kimchi-extracted cellulose, sorbitol, and citric acid for food packaging applications. Food Chemistry. 450, 139267, 2024.
- 36. DE CUADRO P., BELT T., KONTTURI K.S., REZA M., KONTTURI E., VUORINEN T., HUGHES M. Cross-linking of cellulose and poly (ethylene glycol) with citric acid. Reactive and Functional Polymers. 90, 21, 2015.
- IQBAL M.W., KANG Y. Circular economy of food: A secondary supply chain model on food waste management incorporating IoT based technology. Journal of Cleaner Production. 435, 140566, 2024.
- WU J.Y., HUANG Y.C. Low-energy-consumption rapid synthesis of carbon dots at room temperature from combusted food waste with versatile analytical applications. Food Chemistry. 446, 138908, 2024.
- 39. HOFFMANN T.G., MEINERT C., ORMELEZ F., CAMPANI M., BERTOLI S.L., ENDER L., DE SOUZA C.K. Fresh food shelf-life improvement by humidity regulation in domestic refrigeration. Procedia Computer Science. 217, 826, 2023.
- 40. DHULL S.B., ROSE P.K., RANI J., GOKSEN G., BAINS A. Food waste to hydrochar: A potential approach towards the Sustainable Development Goals, carbon neutrality, and circular economy. Chemical Engineering Journal. 490, 151609, 2024.
- 41. FISGATIVA H., TREMIER A., LE ROUX S., BUREAU CH., DABERT P. Understanding the anaerobic

biodegradability of food waste: Relationship between the typological, biochemical and microbial characteristics. Journal of Environmental Management. **188**, 95, **2017**.

- 42. CHENG J.Y.K., CHIU S.L.H., LO I.M.C. Effects of moisture content of food waste on residue separation, larval growth and larval survival in black soldier fly bioconversion. Waste Management. 67, 315, 2017.
- 43. SUN S., GUO C., WANG J., REN L., QU J., GUAN Q., DOU N., ZHANG J., CHEN Q., WANG Q., WANG J., LI J., GAO Z., ZHOU B. Effect of initial moisture content, resulting from different ratios of vegetable waste to maize straw, on compost was mediated by composting temperatures and microbial communities at low temperatures. Chemosphere. 357, 141808, 2024.
- 44. WU S., WANG Q., CUI D., WANG X., WU D., BAI J., XU F., WANG Z., ZHANG J. Analysis of fuel properties of hydrochar derived from food waste and biomass: evaluating varied mixing techniques pre/ post-hydrothermal carbonization. Journal of Cleaner Production. 430, 139660, 2023.
- 45. BARNHILL A., CIVITA N. Food Waste: Ethical Imperatives & Complexities. Physiology & Behavior. 223, 112927, 2020.
- 46. RUDZIAK P., BATUNG E., LUGINAAH I. The effects of gases from food waste on human health: A systematic review. PLOS One. **19** (3), 300801, **2024**.
- 47. VAN HOANG N., HUNG C.M., HOA N.D., VAN DUY N., VAN TOAN N., HONG H. S., HONG VAN P.T., SON N.T., YOON S.G., VAN HIEU N. Enhanced H_2S gas-sensing performance of α -Fe₂O₃ nanofibers by optimizing process conditions and loading with reduced graphene oxide. Journal of Alloys and Compounds. **826**, 154169, **2020**.
- ONAIZI S.A. Waste cooking oil invert emulsion drilling mud formulation with an effective H₂S scavenging performance. Geoenergy Science and Engineering. 228, 212017, 2023.
- 49. ONAIZI S.A., SHAWABKEH R., MALAIBARI Z.O., ABOGHANDER N.S. Method of sweetening hydrocarbon gas from hydrogen sulfide. U.S. Patent No. 11731080. Washington, DC: U.S. Patent and Trademark Office, 2023.
- 50. JAFARZADEH S., YILDIZ Z., YILDIZ P., STRACHOWSKI P., FOROUGH M., ESMAEILI Y., NAEBE M., ABDOLLAHI M. Advanced technologies in biodegradable packaging using intelligent sensing to fight food waste. International Journal of Biological Macromolecules. 261 (1), 129647, 2024.
- 51. PANDEY P.K., CAO W., WANG Y., VADDELLA V., CASTILLO A.R., SOUZA A., DEL RIO N.S. Simulating the effects of mesophilic anaerobic and aerobic digestions, lagoon system, and composting on pathogen inactivation. Ecological Engineering. 97, 63, 2016.
- 52. KARANTH S., FENG S., PATRA D., PRADHAN A.K. Linking microbial contamination to food spoilage and food waste: the role of smart packaging, spoilage risk assessments, and date labeling. Frontiers in Microbiology. 22 (14), 1198124, 2023.
- 53. WU S., XU S., CHEN X., SUN H., HU M., BAI Z., ZHUANG G., ZHUANG X. Bacterial communities changes during food waste spoilage. Scientific Reports. 8 (1), 8220, 2018.
- MOTLAGH A.M., YANG Z. Detection and occurrence of indicator organisms and pathogens. Water Environment Research. 91 (10), 1402, 2019.
- 55. XU Z.S., JU T., YANG X., GANZLE M. A Meta-

Analysis of Bacterial Communities in Food Processing Facilities: Driving Forces for Assembly of Core and Accessory Microbiomes across Different Food Commodities. Microorganisms. **11** (6), 1575, **2023**.

- DIAS M.A.M., NITSCHKE M. Bacterial-derived surfactants: an update on general aspects and forthcoming applications. Brazilian Journal of Microbiology. 54 (1), 103, 2023.
- ZAPAŚNIK A., SOKOŁOWSKA B., BRYŁA M. Role of Lactic Acid Bacteria in Food Preservation and Safety. Foods. 11 (9), 1283, 2022.
- 58. LUND P.A., DE BIASE D., LIRAN O., SCHELER O., MIRA N.P., CETECIOGLU Z., FERNÁNDEZ E.N., BOVER-CID S., HALL R., SAUER M., O'BYRNE C. Understanding how microorganisms respond to acid pH is central to their control and successful exploitation. Frontiers in Microbiology. 11, 556140, 2020.
- MALLICK S., DAS S. Acid-tolerant bacteria and prospects in industrial and environmental applications. Applied Microbiology and Biotechnology. 107 (11), 3355, 2023.
- RAZIA S., HADIBARATA T., LAU S.Y. Acidophilic microorganisms in remediation of contaminants present in extremely acidic conditions. Bioprocess and Biosystems Engineering. 46 (3), 341, 2023.
- GARCIA-GARCIA G., WOOLLEY E., RAHIMIFARD S., COLWILL J., WHITE R., NEEDHAM L. A Methodology for Sustainable Management of Food Waste. Waste and Biomass Valorization. 8, 2209, 2017.
- CHEN Y.C., HSU Y.C., WANG C.T. Effects of storage environment on the moisture content and microbial growth of food waste. Journal of Environmental Management. 214, 192, 2018.
- 63. FAUSTO-CASTRO L., RIVAS-GARCÍA P., GÓMEZ-NAFTE J.A., RICO-MARTÍNEZ R., RICO-RAMÍREZ V., GOMEZ-GONZALEZ R., CUARÓN-IBARGÜENGOYTIA J.A., BOTELLO-ÁLVAREZ J.E. Selection of food waste with low moisture and high protein content from Mexican restaurants as a supplement to swine feed. Journal of Cleaner Production. 256, 120137, 2020.
- 64. VÁZQUEZ-FERNANDÉZ A., SUARÉZ-OJEDA M.E., CARRERA J. Review about bioproduction of Volatile Fatty Acids from wastes and wastewaters: Influence of operating conditions and organic composition of the substrate. Journal of Environmental Chemical Engineering. 10 (3), 107917, 2022.
- GONG D., PRUSKY D., LONG D., BI Y., ZHANG Y. Moldy odors in food - a review. Food Chemistry. 458, 140210, 2024.
- 66. JATIN CHADHA P., KHULLAR L., MUDGIL U., HARJAI K. A comprehensive review on the pharmacological prospects of Terpinen-4-ol: From nature to medicine and beyond. Fitoterapia. **176**, 106051, **2024**.
- ZHANG W., ROY S., ASSADPOUR E., CONG X., JAFARI S.M. Cross-linked biopolymeric films by citric acid for food packaging and preservation. Advances in Colloid and Interface Science. **314**, 102886, **2023**.
- 68. GOODRICH H.R., BERRY A.A., MONTGOMERY D.W., DAVISON W.G., WILSON R.W. Fish feeds supplemented with calcium-based buffering minerals decrease stomach acidity, increase the blood alkaline tide and cost more to digest. Scientific Reports. 12, 18468, 2022.
- 69. WANG X., SELVAM A., WONG J.W.C. Influence of lime on struvite formation and nitrogen conservation

during food waste composting. Bioresource Technology. 217, 227, 2016.

- HAOUAS A., EL MODAFAR C., DOUIRA A., SAAD I.K., ABDELKARIM F.M., ABDELMAJID M., AMIR S. The effect of phosphate and organic additives on the stability of food waste in the full-scale composting. Plant Cell Biotechnology and Molecular Biology. 21 (39-40), 17, 2020.
- 71. SHENG X., CHEN S., ZHAO Z., LI L., ZOU Y., SHI H., SHAO P., YANG L., WU J., TAN Y., LAI X., LUO X., CUI F. Rationally designed calcium carbonate multifunctional trap for contaminants adsorption. Science of The Total Environment. 903, 166142, 2023.
- 72. ZHANG P.W., HUANG Y.Z., FAN C., CHANG T.K. Application of Waste Lemon Extract to Toxic Metal Removal through Gravitational Soil Flushing and Composting Stabilization. Sustainability. **12** (14), 5751, **2020**.
- ELIUZ E.A.E. Antimicrobial activity of citric acid against Escherichia coli, Staphylococcus aureus and Candida albicans as a sanitizer agent. Eurasian Journal of Forest Science. 8 (3), 295, 2020.
- 74. LAKATOS M., APORI S.O., DUNNE J., TIAN F. The biological activity of tea tree oil and hemp seed oil. Applied Microbiology. 2 (3), 534, 2022.